


Sipeed MaixBit Datasheet

V2.0



Key Features:

- CPU : RISC-V Dual Core 64bit, with FPU, 400Mhz-500Mhz, Neural network processor
- 24P DVP Connector, 24P 8bit MCU LCD Connector
- MEMS Microphone: MSM261S4030H0
- Sensitivity: -26(dB, dBFS @1kHz 1Pa)
- Size: 53.3*25.4mm
- Download circuit: Complete download with USB Type-C cable
- Onboard component: RGB LED \ RST button and USR button \ MicroSD card(TF card) slot



	UPDATE
V1.0	2019/2/28 Published original document
	1、Added MEMS microphone
	2、CH340 was changed to CH5523、24P connectors (Front lock) were changed to 24P
	connectors(rear lock)
V2.0 (PCB was changed)	4、Added two LEDs to display serial state
	Added the website of Sipeed model shop Updated "Overall description" Updated the picture of Outlook information

	SPECIFICATION
CPU	RISC-V Dual Core 64bit, 400Mh adjustable Powerful dual-core 64-bit open architecture-based processor
	with rich community resources
Debugging Support	UART and JTAG interface for debugging
GPIO interface	All GPIOs were connected to 2.54mm pin header and pads
Micro SD card (TF card) slot	Support Self-elastic card holder
	Use USB TypeC cable to complete the download
One-click Download circuit	Onborad CH552T, which support Baudrate
	1.5Mbps/750kbps/375kbps/187.5kbps/115200 bps and below
DVP Camera connector	24P 0.5mm FPC connector(OV2640/OV7740/OV5640 Camera)
LCD connector	8bit MCU LCD 24P 0.5mm FPC connector
Button	RST button and USR button
Onboard MEMS microphone	MSM261S4030H0 is an omnidirectional, bottom-ported, I2S digital output MEMS microphone with excellent performance and reliability.

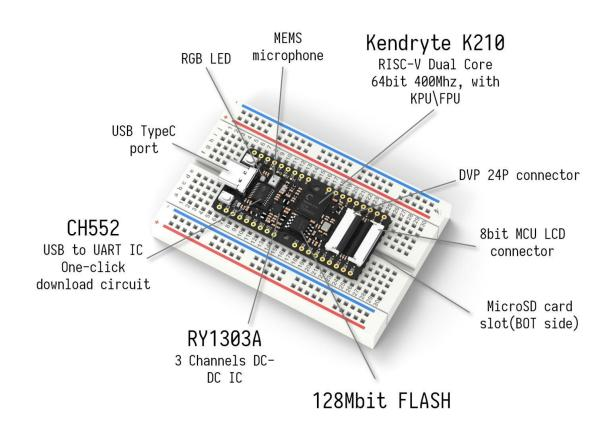
SOFTWARE FEATURES		
FreeRtos & Standard SDK	Support FreeRtos and Standrad development kit.	
MicroPython Support	Support MicroPython on M1	



Machine vision	Machine vision based on convolutional neural network
Machine hearing	High performance microphone array processor


HARDWARE FEATURES	
Supply voltage of external power supply	4.8V ~ 5.2V
Supply current of external power supply	>600mA
Temperature rise	<30K
Range of working temperature	-30℃ ~ 85℃

OVERVIEW





SIZE	
Length	53.3 mm
Width	25.4 mm
Height	13.0 mm





MaixBit V2.0(PIN ASSIGNMENT TABLE)				
MaixBit V2.0 Slik	K210 IO	Function	Remark	10 Voltage
RST	Dedicated pin	K210_RST	10K pull up	1.8V
0	IO0	JTAG_TCK		
1	IO1	JTAG_TDI		
2	IO2	JTAG_TMS		
3	IO3	JTAG_TDO		
4	IO4	K210_ISP_RX		
5	IO5	K210_ISP_TX		
6	IO6			
7	107			-
8	IO8			-
9	109			-
10	IO10			
11	IO11			
12	1012	LED G		
13	IO12	LED_G		-
14	IO13	LED_R		-
15	IO15			-
16	IO15	K210_BOOT	10K pull up	-
17	1017	K210_0001		-
18	IO17			3.3V
		MIC_BCK		
19	IO19	MIC_WS	MEMS MIC	
20	IO20	MIC_DAT3		-
21	IO21			_
22	IO22			_
23	IO23			_
24	IO24			_
25	IO25			_
26	IO26	SPI0_MISO		
27	IO27	SPI0_SCLK	TF card	
28	IO28	SPI0_MOSI	-	
29	IO29	SPI0_CS0		_
30	IO30			_
31	IO31			-
32	IO32			
33	IO33			-
34	IO34			-
35	IO35			
	IO36	LCD_CS		
	IO37	LCD_RST		-
	IO38	LCD_DC		-
	IO39	LCD_WR		
	IO40	DVP_SDA	4.7K pull up	
	IO41	DVP_SCL		1.8V
	IO42	DVP_RST		1.00
	IO43	DVP_VSYNC		
	IO44	DVP_PWDN		
	IO45	DVP_HSYNC		
	IO46	DVP_XCLK		
	IO47	DVP_PCLK		



RESOURCES		
Official Website	www.sipeed.com	
Github	https://github.com/Lichee-Pi	
BBS	http://bbs.sipeed.com	
Wiki	maixpy.sipeed.com	
Sipeed Model Store	https://maixhub.com/	
SDK Reference	dl.sipeed.com/MAIX/SDK	
HDK Reference	dl.sipeed.com/MAIX/HDK	
E-mail (Technical Support)	support@sipeed.com	
Telegram Link	https://t.me/sipeed	
QQ Group	878189804	



Disclaimer and copyright notice

The information in this document, including the URL address for reference, is subject to change without notice.

The documentation is provided by Sipeed without warranty of any kind, including any warranties of merchantability, and any proposal, specification or sample referred to elsewhere. This document is not intended to be a liability, including the use of information in this document to infringe any patent rights.

Copyrights © 2019 Sipeed Limited. All rights reserved.